VERSION 1.0, 30 April 2013 THIS DOCUMENT IS PUBLIC DOMAIN

CALCULATIONS WORKING WITH WINCHES

COSINUS VALUE	
ANGLE°	Cos Value
0	1
10	1
20	0,9
30	0,9
40	0,75
50	0,6
60	0,5
70	0,33
80	0,17
90	0

OPERATIONAL SAFETY

All components must be intact. Take damaged components out of service immediately. Check for damage after use.

All components must be of equal or greater dimension than the pulling force of the winch.

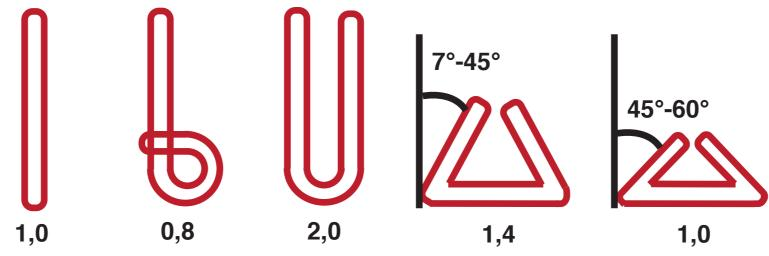
Use adequate protective clothing.

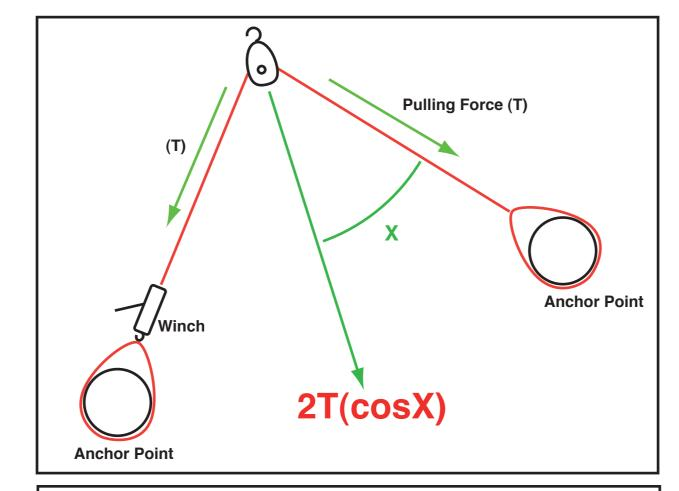
No non-necessary personnel within 1,5 times the radius of the length of the used wire. Keep escape routes clear.

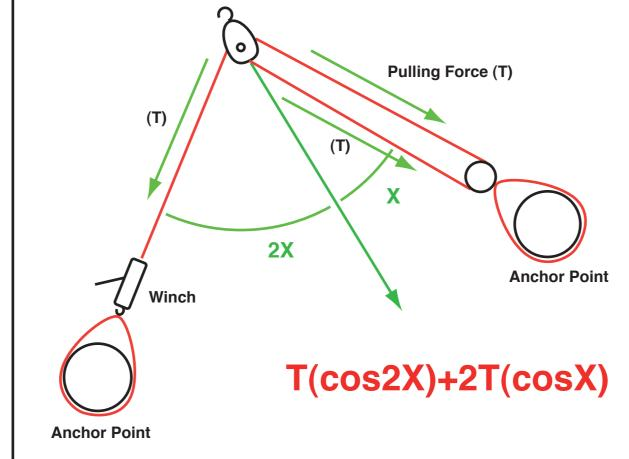
Use adequate anchor points. Use edge protection.



ROUND SLINGS / LIFTING STRAPS







TREE STRENGTH		
Ø cm	kN	
20	13	
30	30	
40	53	
50	83	
60	120	

These values refer to healthy UK leaf trees with deep roots.

GRADIENT	
Degrees°	Percent %
1	1,8
2	3,4
3	5,2
4	7
5	8,8
6	10,5
7	12,3
8	14,1
9	15,8
10	19,4

Useful for road signs giving the gradient in percent.